

COLORADO SOCIETY O HISTOTECHNOLOGY SOCI

ц 0


2010 SYMPOSIUM

INSIDE

PROGRAM	2
P R O G R A M C O N T I N U E D	3
M E E T I N G R O O M S	4
NOMINATIONS For 2010 CSH Awards	4
RESERVATION INFO	5
MAPS &	6

DIRECTIONS

7 & MEMBERSHIP RENEWAL FORM



Location:

YMCA of the Rockies 2515 Tunnel Road Estes Park, CO 80517 Ph: (800) 777-9622

www.ymcarockies.org



SYMPOSIUM IN ESTES PARK

Registration:	Friday:	12:00 - 1:00
	Saturda	y: 7:00 - 8:00

Exhibitors: Friday: 2:30 - 4:30 Saturday: 9:30 - 5:00

Friday, April 23rd

12:00 - 1:00	Registration
1:00 - 2:30	Class 1
2:30 - 3:00	Break in the exhibitor area
3:00 - 4:30	Class 2
5:00 - 7:00	Social in the exhibitor area

Saturday, April 24th

7:00 - 8:00 Registration 8:00 - 9:30 Class 3-A or 3-B 9:30 - 10:00 Break in the exhibitor area 10:00 -11:30 Class 4-A or 4-B 11:30 - 1:00 Lunch in Exhibitor Area/CSH business meeting

1:00 - 2:30 Class 5-A or 5-B 2:30 - 3:00 Break in the exhibitor area 3:00 - 4:30 Class 6-A or 6-B

Deadlines:

Hotel Reservations - March 6, 2010 CSH Pre-registration - April 9, 2010

4 5 6

REGISTRATION

<u>ESTES PARK</u>

- Base elevation 7,522 feet.
- Founded in 1859 by **Joel Estes**
- Population 5,413
- **Rocky Mountain National Park**
- Trail Ridge road elevation 12,183 feet

2010 SYMPOSIUM PROGRAM

Page 2

SESSION 1: FRIDAY AFTERNOON, APRIL 23, 2010

1:00 PM - 2:30 PM, Presentation

1 Digital Pathology – Whole Slide Imaging and Analysis (1.5 CEU credit hours)

Dr. G. David Young , DVM, DACVP, DABT , Pathologist

Digital pathology is a fast emerging component of the pathology workspace. Whole slide imaging offers the ability to observe and quantitate areas of interest on much larger sample sizes, including an entire tissue sample. Quantitation is typically either morphologic (e.g. cellular hypertrophy or tissue infiltrates) or biomarker expression with special stains (e.g. in-situ hybridization or immunohistochemistry). Quantitation requires that a pathologist or biologist either designate a region of interest or provide highly specific tissue staining prior to the computer calculating the results. This step can be particularly challenging in cases with large and morphologically intricate areas of tissue, or when tissue staining is nonspecific. The pathologist needs to be able to identify regions to include or exclude, and then task the computer to find all similar regions and classify the tissue. Smart tissue finding algorithms for automated identification of regions of interest isolates these regions and then additional specific algorithms can then be utilized in measuring protein expression in nuclear, membrane, or cytoplasm components. They can also be used to identify morphological changes, such as angiogenesis or amyloid plaque, or other objects that require quantification. Scanning, tissue pattern recognition and analysis algorithms are all parts of the digital pathologist toolbox and can aid researchers in obtaining precise, reproducible and quantitative data from tissue specimens.

2:30 PM - 3:00 PM, Break

3:00 PM - 4:30 PM, Presentation (1.5 CEU credit hours)

2 Pediatric Pathology

Dr. Megan Dishop, M.D., Pathologist, Denver Children's Hospital Abstract currently unavailable, but may be posted later on the CSH website.

4:30 - 6:30 PM, Social

SESSION 2: SATURDAY MORNING, APRIL 24, 2010

8:00 AM - 9:30 AM, Presentations

3-A. Immunohistochemistry Today (3.0 CEU credit hours)

Ms. Peggy Hansen, Nebraska Medical Center, Omaha, NE

The first half of this workshop will provide the participant a brief history of Immunohistochemistry and discuss the advantages of automation in Immunohistochemistry (IHC). During this session the participants will test their abilities of keeping track like a computer does, and will find out how accurate they are. The second half of this session will review; what is IHC, what IHC is used for, what antibodies and antigens are, how IHC is performed and detections used, how to identify antibody potential and work up a new antibody, what is cross reactivity and back ground staining, what is an antibody insert and conditions of use for the antibody, control usage, how to titer an antibody and a short review. At the end of this workshop the participant will have a general understanding of automation and a basic understanding of IHC.

3-B Thinking LEAN - Trimming the Fat in Histology (3.0 CEU credit hours)

Mr. Randy Stephens

Today's economic times necessitate that we do more with less. With the given limitations on resources, the general expectation from management is that we improve processes to effectively utilize our current staffing. Increasingly, this may involve undertaking a process improvement project using various improvement methodologies, such as Total Quality Management, Lean, Six Sigma or a combination of the three. The success of these endeavors is dependent on the commitment of senior management, team leaders and team members. This often means that one must challenge current thinking and requires driving Lean principles and a Lean mindset into Histology. Historically, the Histology area of the laboratory has had limited exposure to Lean and many staff are unfamiliar with the basic tools of Lean – process mapping, value stream mapping, spaghetti mapping and 5S. Additionally, developing an implementation and maintenance plan can be challenging - when we have completed mapping the processes and 5S'ing what is next? The goal of this workshop is to explore the tools that are the fundamental building blocks to introducing Lean into your laboratory. We will discuss how we can utilize the various tools, how we link these tools together to create standard work and look for variation in the lab, and ways in which to apply the concepts of level loading and line balancing in histology.

2010 SYMPOSIUM PROGRAM

Page 3

SESSION 2: SATURDAY MORNING, APRIL24, 2010

9:30 AM - 10:00 AM, Break

10:00 AM - 11:30 PM, Presentations

4-A. Immunohistochemistry Today (continued)

Ms. Peggy Hanson, Nebraska Medical Center, Omaha, NE

4-B <u>Thinking LEAN – Trimming the Fat in Histology</u> (continued)

Mr. Randy Stephens

11:30 PM - 1:00 PM Lunch & CSH Business Meeting

SESSION 3: SATURDAY AFTERNOON, APRIL 24, 2010

1:00 PM - 2:30 PM, Presentations

5-A Insect Histology (1.5 CEU credit hours)

Mr. Damien Laudier, HTL (ASCP). Laudier Histology, New York, NY

Abstract currently unavailable, but may be posted later on the CSH website.

5-B Antibody Challenge: 2010 (1.5 CEU credit hours)

Ms. Kelsey Jones & Ms. Ourhay Shamoon, Technical Consultants, Cell Marque

Get a glimpse at how IHC comes into play for a patient. This workshop will be a fun, interactive look at how IHC can be used by pathologists. The discussion will be geared for an audience with an intermediate level of IHC understanding. First we will take a brief look at how to interpret a panel of antibodies, and review the significance of their use. We will move on to explore some of the basic panels, and the markers which are involved. After we have established a solid understanding of basic panels, we will widen our exploration to include some of the more advanced logarithms as well. At this point we will begin the best part, with interactive participation of the audience. We will present real life scenarios accompanied with various clues and staining results, and allow the audience to use their newly acquired knowledge of panel usage to decide what markers might be helpful. At the conclusion of this talk, the audience will have seen for themselves how important IHC can be, and also how panels can be a great tool to assist pathologists with finding an accurate diagnosis.

2:30 PM - 3:00 PM Break

3:00 PM - 4:30 PM, Presentations

6-A Special Stains for Melanoma (1.5 CEU credit hours)

Dr. Whitney High, M.D., Pathologist, CU Dermatopathology Consultants, Denver, CO Abstract currently unavailable, but may be posted later on the CSH website.

6-B Infectious Disease and Lung Pathology (1.5 CEU credit hours)


Dr Carlyne Cool, M.D., Pathologist, UC Denver, LUH

MEETING ROOMS



All CSH speaker presentations will take place in the Longs Peak lodge. Vendor exhibits, breaks, Friday afternoon social and the business luncheon on Saturday will also be located in the Longs Peak lodge





NOMINATIONS FOR 2010 CSH AWARDS



CSH is accepting nominations for the 2010 awards, which will be presented at the state meeting in Estes Park on April 24th, 2010. Deadline for nominations is 3/5/10. Please submit your nominations for the Monte Thompson award, Histotech of the Year, Vendor of the Year and New Kid on the Block. Please use the online nomination form available on the CSH website, www.coloradohisto.org

If you have any questions regarding nominations or the awards, please contact the CSH awards chairperson, Ms. Andrea De Jager at (303) 404-4152 or email <u>Andrea.X.Dejager@kp.org</u>.



RESERVATIONS

If you intend to reserve a room it is strongly recommended that you make your reservation as soon as possible. Rooms for CSH attendees will be available in the Wind River Lodge. When making reservations attendees will need to use Reservation # 156981. All rooms include a meal plan which is an all you can eat buffet: breakfast, lunch and dinner. **All vacancies will be dropped after Feb. 22nd** at which point there will be no guarantee of securing a room.

Room Options	Group Rate
Double Room	\$117.00



Check-in/Check-out:

Check-in is after 3:00pm. Check-out is by 10:00am.

Online Reservations: www.ymcarockies.org

- 1. Hold your cursor over "Make Reservations" near the top, right of the home page. Click on "Group, Conference, Retreats and Family Reunions".
- 2. Click on "Group Reservations for Estes Park Center" near the bottom of the next page.
- 3. Type in E20858 for the Group ID and 156981 for the password.
- 4. Click "Log In" and the Group reservation information will appear. Please read the information, and click "Continue"
- 5. Make a room reservation by filling out your arrival & departure dates and entering the number of people staying in your room. Select the desired room type. A nightly average will appear to the right of each accommodation.
- 6. To finish the reservation click the reserve button for your desired accommodation. You will then fill out information needed for a confirmation and will be asked for a deposit of 35% of your total stay.

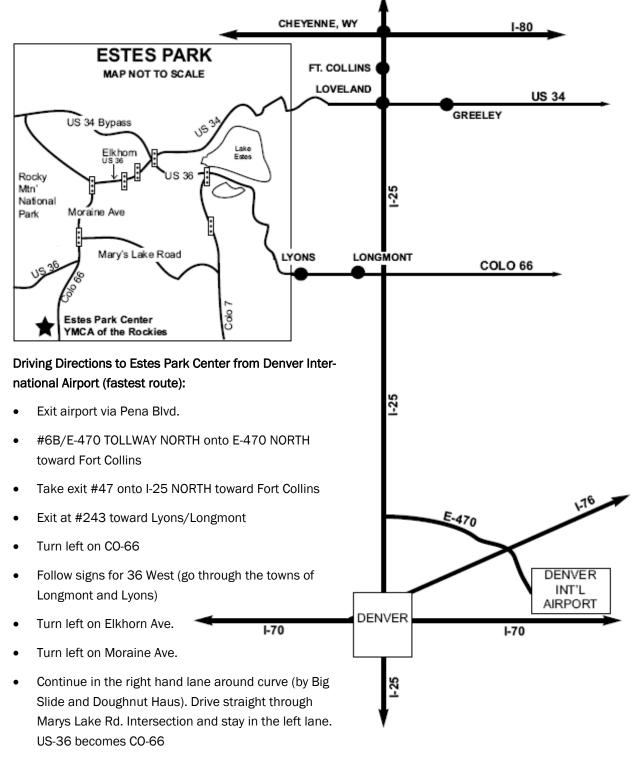


When the reservation is completed you will receive a confirmation number by email. If you do not receive the confirmation number in a timely manner feel free to contact Reservations at 888-613-9622 to request a copy of the confirmation.

If you would like to arrive earlier or stay longer, please make your reservation on-line first for the dates of the group. Then you will need to call the Central Reservations office at 888/613-9622 to add the additional nights to your reservation. Please have your reservation number available when calling.

Page 6

MAPS & DIRECTIONS



 Look for signs-Estes Park Center entrance on your right hand side

2010 CSH COMBINED MEMBERSHIP RENEWAL AND MEETING REGISTRATION FORM

Name:				Page 7
Employer:				
Work Address:				Tav
City:	State:	Zip:		
Work Phone: (_) Wor	rk Fax: ()_		
Work Email:				CSH Federal Employee Tax ID 84-0942493
Home address:				04 0042400
City:	State:	Zip:		
Home Phone: () Hor	me Email:		
\$35.0 must be member Max ch \$50.00 per se	Ship renewal for 2010-201 O per session for new or re added to the total in order to recei ship policy can be found on our we arge new or renewed members ssion for non-members, <u>M</u> he box next to the presentatio	enewed mem ve the discount ra bsite at <u>www.colc</u> = \$125.00 (3 s ax charge non-r	ate of \$35.00 per session radohisto.org. ession @ \$35.00 + \$20	<u>.</u> Details regarding the 0.00 membership) sessions @ \$50.00)
Session 1	1:00 - 2:30 □ 1 3:00 - 4:30 □ 2		\$	\$
Session 2	8:30 - 10:00		\$	\$
Session 3	1:30 - 3:00 5-A or 3:00 - 4:30 6-A or		\$	\$
Please mail the c CSH Registrar: c/o John McGinle 2509 Manet Ct. Fort Collins, CO 8 Wk Ph:(970) 49:	ompleted form and funds to: 9 0526	Pre-reg of the r	\$20.00 \$ ed is my check for: \$ gistration only. Funds to for meeting. hable to attend the meeting w my CSH membership for	ng, but would like to join
Online registratio	n available at <u>www.coloradohis</u>			

COLORADO SOCIETY OF HISTOTECHNOLOGY

President / Program Chair

Ms. Stacey Langengberg CU Dermatopathology Consultants 12635 E. Montview Blvd. Suite 160 Aurora, CO 80045 Ph: (720) 859-3559

Vice-President / Awards Chair

Ms. Andrea De Jager Kaiser Permanente 11000 East 45th Ave. Denver, CO 80239 Ph: (303) 404-4152 Fx: (303) 404-4161

Secretary Mr. John McGinley Colorado State University 1173 Campus Delivery Fort Collins, CO 80523-1173 Ph: (970) 491-3041 Fx: (970) 491-3542

Treasurer

Ms. Pamela Vizcarra UCHSC, 12605 E. 16th Ave., Campus Box F768 Aurora, CO 80045 Ph: (720) 848-4363 Fx: (720) 848-0927

stacey.langenberg@coloradohisto.org

andrea.dejager@coloradohisto.org

John,mcginley@coloradohisto.org pamela.vizcarra@coloradohisto.org

Region VII Director

Andrea Grantham, HT(ASCP) University of Arizona Dept. of Cell Biology & Anatomy P.O. Box 245044 Tucson, AZ 85724-5044 Ph: 520-626-4415) Fx: 520-626-2097) Email: algranth@u.arizona.edu

INSIDE... 2010 CSH SYMPOSIUM IN ESTES PARK INFORMATION, REGISTRATION AND CSH MEMBERSHIP RENEWAL

John McGinley, **CSH** Registrar 2509 Manet, Ct. Fort Collins, CO 80526